# 

# **Edition 54**





# Mounting Solutions

Supporting You

# Welcome to the 2017 Unicol Catalogue

Our comprehensive range of AV equipment mounts is available ex stock and offers unrivalled flexibility. Order either as standard assemblies or in component form to suit your own requirements. We also offer an efficient service in the manufacture of custom made items, from 'one-off' specials to large scale projects for corporate users. – Call us today or visit our website!



Unicol's solid design principles, driven by a passion to supply safe, cost effective, adaptable and dependable mounting solutions has been at the heart of our 50 years serving the AV industry.



# **How To Order**

Call our sales / technical team direct, email or order on line.

We are ready to help regarding the best choice of items to order or to advise on any project being considered.

 Tel:
 +49(0)9131 9405 800

 Email:
 info@unicol.de

 Web:
 www.unicol.de

Most standard products available on an ex stock basis. Please state screen or projector make / model & colour choice.

# Symbols used & other information



Typical single screen guide: Light or heavy monitors will influence this.



Maximum carrying capacity for which each product is designed.



Colours ex stock. Sinterflex black (standard) Diamond silver (optional)

Please state colour choice when ordering (Non-standard colours to special order)

Dimensions shown are metric

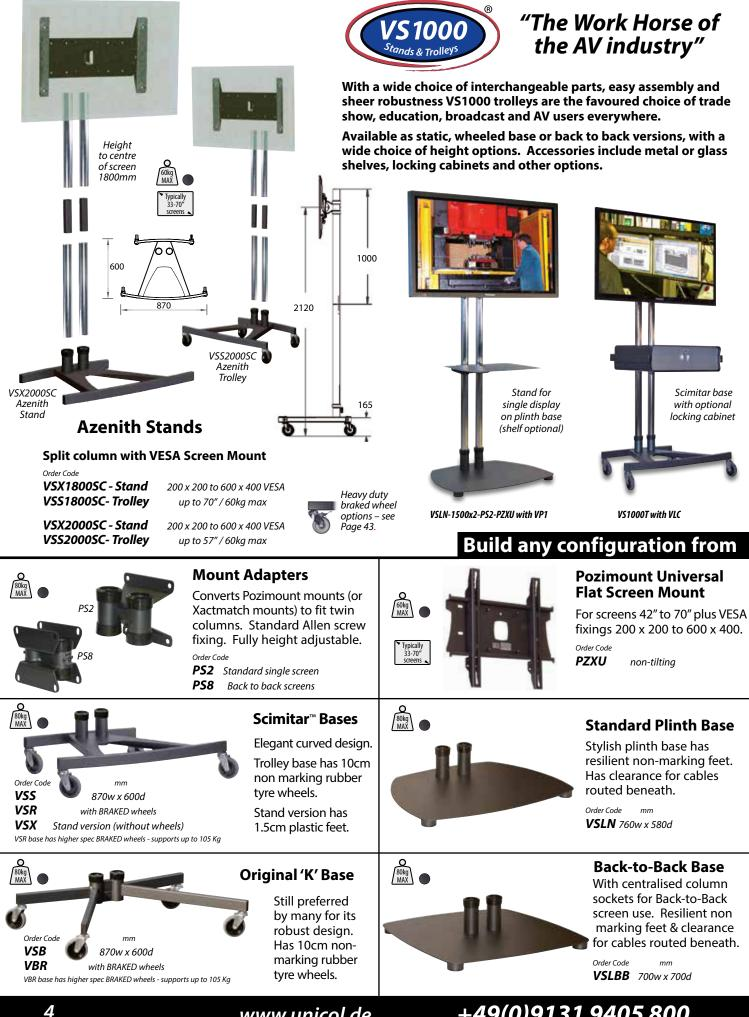
Unicol products have been designed to meet BSI installation specification standard BS8590. All goods are sold subject to the Companies terms & conditions of sale, a copy of which is available upon request or can be downloaded from our website www.unicol.de. Mechanical items have a 10 year design & manufacturing warranty. Electrical parts are covered by a 12 month return to base warranty. Unicol products are the subject of continuous development and we reserve the right to improve designs or change specifications without prior notice.

Products and prices listed in this catalogue are correct at time of going to press (Issue 2 – March 2017). © Peter Ligertwood 2017.

Unicol Deutschland GmbH, Willi-Grasser-Str. 15, D-91056 Erlangen

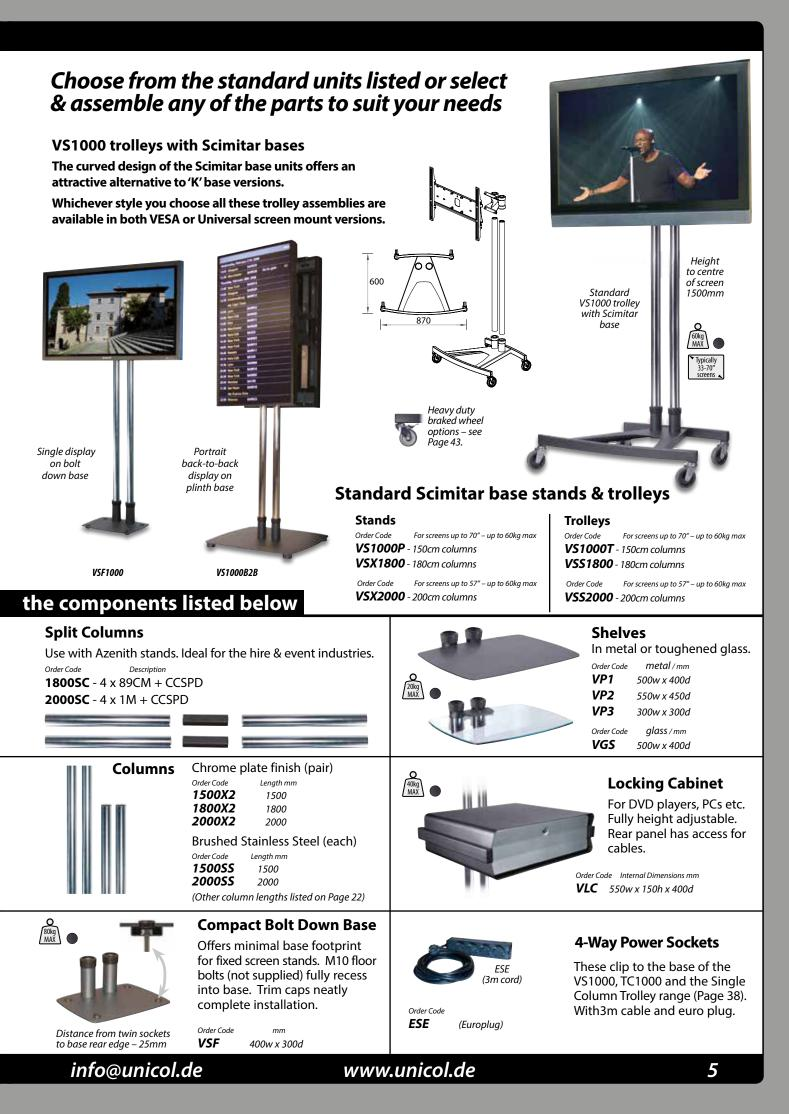
Contents – Prod	uct Finder Pages	
	VS1000 Stands, Trolleys & Components <b>4 &amp; 5</b>	Wall Arms Panarm & Standard Range <b>24 &amp; 25</b>
	Axia Stands & Trolleys 6 & 7	Outdoor Housings
	Rhobus Stands & Trolleys 8 & 9	Universal LED Tile Structures <b>28 &amp; 29</b>
	AV Furniture Huddle Tables Education Lecterns 10 & 11	Adapta-Wall Video Wall Mount Range <b>30 &amp; 31</b>
	AV Teaching Aids Cabinets & Large Screen Lecterns <b>12 &amp; 13</b>	Screen Rail V-Wall Video Wall Stand AV Roller Trak <b>32 &amp; 33</b>
	Avecta Stands Parabella & Tevella <b>14 &amp; 15</b>	Floor to Wall & Ceiling Multi-Screen Gantry Systems <b>34 &amp; 35</b>
	Large Axia Titan Stands & Trolleys Motorised Stands <b>16 &amp; 17</b>	Protective Covers PC Housings Totems & Kiosks <b>36 &amp; 37</b>
	Dedicated Wall Mounts Rotating Mounts Universal Wall Mounts <b>18 &amp; 19</b>	Gyrolock Projector Mounts <b>38 &amp; 39</b>
	Screen Mount Trade Packs Slim Profile Mounts 20 & 21	PSU Projector Units Guardbox Security Cages 40 & 41
	Installation Components 22 & 23	Single Column Stands & Trolleys Parts & Accessories 42 & 43

# VS1000 Stands, Trolleys & Components



www.unicol.de

+49(0)9131 9405 800



# **Axia Stands & Trolleys**



# **Hi-Level Stands**

With our PZX universal screen mount. Stylish plinth base has resilient nonmarking feet. 4-way power socket neatly locates behind screen.

Select toughened glass or metal shelves as required.

### **Standard Hi-Level Stand**

Order Code AX15P for screens up to 70" The quality option for corporate lounges or hospitality seating areas.

With our PZX universal screen mount. Plinth base has resilient non-marking feet. 4-way power socket neatly locates behind screen. Toughened glass shelf included.

### **Standard Lo-Level Stand**

Order Code

Toughened glass, fully

edge polished or metal

Lugs fit through mast slots &

screw securely into position.

glass / mm

500w x 400d

780w x 390d

metal/mm

500w x 400d

versions available.

Shelves

Order Code AXGS

AXWS

Order Code

AXSS

AX12P for screens up to 70"

# **Axia Locking Cabinet**

Order Code

AX16P

For DVD players, PCs etc.


Lockable drop down door.

Rear panel has access for mains and other cables.

Order Code Internal Dimensions mm AXLC Size 550w x 150h x 400d







# www.unicol.de

# +49(0)9131 9405 800

**Plinth Cabinet Stand** 

Popular for showroom or exhibition

use. Lockable base for PCs, DVDs etc has resilient non-marking feet.

Cabinet Base version

Cabinet internal dims 480(w) x 400(d) x 160(h)mm



twin screen use cover a wide range of screen sizes. Easy to set up, using our PZX universal screen mounts. Toughened glass shelf is included.

Order Code	Stand Versions
AXC15P51	screens 38" - 57"
Order Code	Trolley Versions
<b>AXC15T51</b>	screens 38" - 57"

State make & model of screens when ordering Above screen video conference mounts and larger screen versions also available.

- Call us for any advice or assistance required

# Video Conference Mount

For most makes/models of cameras. Fits either above or below screen.

Telescopic adjustment enables camera platform to be positioned at optimum height.

Dedicated mounts for specific makes/models of cameras also available – Call us for details.

Order Code mm **VCM** shelf size 340w x 260d

info@unicol.de

# **Lo-Level Trolleys**

Includes PZX universal screen mount, 7.5cm twin wheel castors and toughened glass shelf.

4-way power socket neatly locates behind screen.

### Standard Lo-Level Trolley

Order Code **AX12T** for screens up to 70"

# **Hi-Level Trolleys**

With PZX universal screen mount and base with 7.5cm twin wheel castors. 4-way power socket neatly locates behind screen.

Select toughened glass or metal shelves as required.

# **Standard Hi-Level Trolley**

Order Code **AX15T** for screens up to 70"

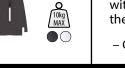
# **Axia Colour Options**

With their graceful flowing curves Axia stands & trolleys already look good in their standard finishes.

Adding a corporate or individually chosen colour can dramatically enhance the effect, harmonise with interior schemes or even the screen itself.

- Call us for further details





www.unicol.de

Height

Adjustable

400 – 585mm

VCM

# **RHOBUS Video Conference & Presentation Range**





With its clean lines and superior finish options the new Rhobus range of stands and trolleys answers all the needs of the corporate user – from boardroom to prestige exhibitor.

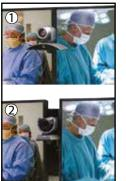
Choose from the simple but elegant single screen version through to multi-screen units to support the very latest and best in video conferencing. Ample capacity is provided within the central mast for cabling, codecs and other systems, all accessible through a locking door. Built in power socket comes as standard.

Camera mounts available in two versions; vertical blade style mount allow screens to be closed almost together see ① below. Style (2) gives separate space for the camera with background panel (optional) to provide a neat finish.

# An abundance of practical features



Swap from twin wheel castors to static feet as required



Camera mount options allow choice of camera & screen configurations

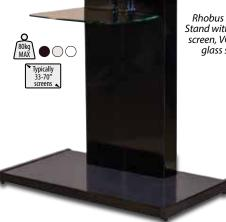


Simple to configure for single, twin or triple screens - edge to edge micro adjustment as standard for multi-screens



- \* Premium boardroom quality
- Piano black and other finishes
- \* Wide choice of screen options
- **\*** Discreet cable management
- \* Manual lift & Powa-lift options
- \* Lockable housing for codec etc
- \* Supplied with castors & static feet
- \* Single box solution





Rhobus RH100 Stand with 46inch screen, VCM and glass shelf

Rhobus RH100 can be supplied as a floor to wall unit



4-way power socket, génerous cable management & equipment space

+49(0)9131 9405 800



Drop down locking door allows easy access & providés neat appearance

Rhobus RH200 Trolley in RAL 7035 light grey with twin screens, blade camera mount & centre infill panel





# **Rhobus Stands & Trolleys** Order Code

Order Code	
RH100	Single Screen version (33" - 70")
RH200	Twin Screen version (33" - 70")
RH300P	Triple Portrait version (33" - 70")
RH300L 1	Friple Landscape version (33" - 57")
RH100HD	Heavy Duty version (71" - 110")
RFWSHHD	Floor to Wall version (71" - 110")
RHPL100H	<b>D</b> HD PowaLift (71" - 110")
RH400HD	2 x 2 Screen version (33" - 57")

Height to centre of screen 1400mm



conversion shelf



Blade style camera mount

RHP1 centre infill Panel

Rhobus RHPL100HD

Trolley with 'Touch of a button' PowaLift technology to raise

and lower screens smoothly through

70Ómm.

\* We offer a wide range of camera mount options. Our RHCC conversion shelf is also available in versions dedicated to specific cameras. Above screen camera mounts also available –Call us for details.

# **Rhobus Accessories**

mm
Glass Shelf – 500(w) x 400(d)
Glass Shelf – 780(w) x 390(d)
Blade style Camera Mount
Blade mount conversion shelf
Optional centre infill panel
Standard Camera Mount

VCM

RHGS2 wide toughened glass shelf



- \* Safe, smooth operation
- **\*** Well proven technology
- \* Quality, long life components
- \* For screens 71to 110 inch
- \* Controllable by Remote fob, cord switch or direct from your laptop – all supplied with unit

Operated by wireless remote or manual switch, screens can be commanded to rise or descend smoothly through 700mm, stopping safely at any point.

These units serve many requirements, particularly in the field of education enabling young children or wheel chair users to interact with touch screens. 'Touch of a button' height control also makes it easy to move from one location to another through doorways.

Screen mount, hand held remote with manual switch and 4-way power socket supplied as standard.

Order Code RHPL100HD HD PowaLift (71" - 110")

info@unicol.de

Smooth

Powered

Operation

www.unicol.de

9

# **AV Furniture - RHOBUS Tables**



There are two Rhobus table versions, Huddle and Stand-to-Meet. Both have ample capacity & connectivity for cabling, codec and integration with other systems, all accessible through a cable well and locking door. Built in 4-way power socket comes as standard.

Video conference camera mounts are available for all the leading manufacturers of VC equipment. Table tops can be customised in different shapes with cut-outs for all the leading brands of connectivity devices. They can also be branded with different colours and logos. Seating can be supplied as an optional extra.

- **\*** Full unified connectivity
- \* Underside rack options
- \* Lockable equipment housing
- \* Built in hearing induction loop
- **\*** Branding, logos & special finishes
- \* Accommodates wide choice of devices
- \* Custom table shape & finish options
- \* Fast turnaround delivery 7 10 days

# **Rhobus Stand-to-Meet**

Order Code **RS01** Twin screen stand to meet unit **RSU01** Underside custom controller /switcher unit **RSU02** Large front mast for cable cubby with retractors



getting you connected

10

As a distributor of AV Plates we can enhance any models of Unicol AV Furniture - Please call for details.

# **Rhobus Huddle**

Order Code	
RHO1	Oval - Single Screen version
RHO2	Oval - Twin Screen version
RHH1	Hammer-Head - Single Screen version
RHH2	Hammer-Head - Twin Screen version





# +49(0)9131 9405 800

# **AV Furniture - Lecterns**



# Canterbury Lectern

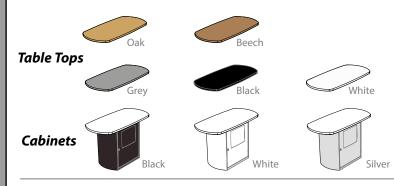
# **Combines functionality with style**

- **\*** Premium lecture room quality
- \* Customised control housings as standard
- \* Secure front & rear installation access
- \* Lockable front door with key alike
- \* 4 jacking feet & hidden castors
- High quality monitor arm included
- **\*** To BS8590 AV Code of Practice guidelines
- Matt black and other finishes available
- ★ 19inch,16U rack supplied as standard
- ★ Wood finish table tops, 36mm deep

Versatile lectern provides secure storage for media electronics with 19" 16U rack mounting as standard. Stylish oval cabinet has concealed castors with jacking feet for extra stability on uneven surfaces. The range of durable desk tops are available in a choice of sizes and incorporate a control panel housing for standard & custom apertures, together with power outlets.

High quality monitor arm is fully adjustable and there is generous desk top room for keyboard and visualiser if required. Desk tops are available in 1000, 1250 & 1500mm widths, all are 750mm deep with a choice of wood effect finishes. With ability to customise to a wide range of requirements, including colours and branding, this premium self contained lectern is complimentary to any modern lecture theatre.

# Table Top and Cabinet Choices:



**How to Order** 

Choose from the three models listed below and select any of the table top & cabinet finishes listed. Please then provide preference for monitor arm left or right and control panel housing requirements.

### Order Code

UFCL10 **Canterbury Lectern** Top - 1000x750x36mm - with Monitor Arm & Control Housing

UFCL12 **Canterbury Lectern Plus** 

Top - 1250x750x36mm - with Monitor Arm & Control Housing

UFCL15 **Canterbury Lectern Pro Plus** Top - 1500x750x36mm - with Monitor Arm & Control Housing

# Prezenter

# Wall Mounted Lectern

Ideal for small lecture theatres where space is limited, the folding 18mm wood finish top is designed to be functional yet compact, with built in pen tray and space available for laptop and note taking.

A lockable cabinet (with key alike) is provided for a PC with access to PC ports and power through the side of the unit. A 3U rack strip is also built in. A standard UK double gang aperture is provided in the sloping top face along with a custom size aperture. (Please supply controller make & model & size of aperture).

# How to Order

Choose cabinet finishes listed. Please then provide preference for control panel housing requirements.

Prezentor lectern with folding top shown in white

Order Code mm UFPL08 800(w) x 796(h) x 605(d) Table Top and Cabinet Choices:

Table Top



info@unicol.de

# AV Furniture - Teaching Aid Desks & Trolleys



# Table Top and Cabinet Choices:

# Cabinets Black White Silver Oak Beech Table Tops Grey Black White



# AV Teaching Aid on Wheels

A complete large format audio visual teaching assistant on wheels that can be deployed quickly and neatly stowed when not in use.

This robust trolley is designed for large format displays and securely houses your favourite PCs and controllers, whilst allowing fast deployment of cabling. The standard trolley build comes with a plain mast. However, we understand that choice of equipment is important and will customise the rear or front of the mast section with a 300 x 300 x 100mm cable/keyboard pocket and standard double gang wall plate & cable assembly at an additional cost. (Please call us for a quote). Handles are provided for ease of movement as standard.

These trolleys can quickly turn an empty space into an effective student e-learning environment as and when required. Whilst Sinterflex Black is the standard colour, other bright & bold finishes are available.

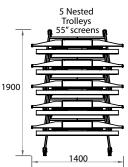
### **\*** Robust modular construction

- **\*** Easy to assemble and install
- \* Quick and easy deployment
- \* Customisation available
- \* Secure storage for players / PCs
- \* Standard black with colour options

### Order Code

**NST1** For up to 70" screens (Trolley only - no electronics)

**NST2** For up to 90" screens (Trolley only - no electronics)



Standard trolley comes with plain mast. The rear / front of the mast can be customised with a cable/keyboard pocket and double gang wall plate & cable assembly.

When ordering please state make & model of screen, custom option requirement and colour choice. There will be an additional charge of 18% for non-standard colours.

+49(0)9131 9405 800

Provides lecturers with a central desk facility to control AV lecture content, screen or projector video sources, audio and lighting levels and more. Cabinets have 19" rack mounts and at desk level the control housing and fully adjustable screen mount.

The Principal Teaching Aid Desk

- \* 19" removable 6U racks allows pre-installation option
- \* Full cable management allows for bulky connectors
- Desk Top 700 x 1700mm in a range of finishes
- \* Screen mount has left/right or multi-screen options
- \* Control Housing has standard & custom apertures
- \* Power socket left and right of control housing
- \* Logo designs including back illuminated versions
- \* Generous desk top space for visualiser if required
- \* Castor mobile for access through standard doorways

# How to Order

Height to centre

of screen

1500mm

Select any of the table top & cabinet finishes listed. Please then provide preference for monitor arm left or right and control panel housing requirements.

 Order Code
 mm

 **UFPD17** 1715(w) x 778(h) x 700(d)

 Top - 1715 x 750 x 36 - with Monitor Arm & Control Housing



NST<sub>2</sub>

Typicall 33-90'

12

# **Media Screen Units, Cabinets & Tilting Lecterns**

Typically 33-57"

# 19" Rack Cabinet & Screen Units

This versatile range provides secure storage for media electronics. 19" rack mounting as standard, shelves optional. Select mast & screen mount units from the listings below.

# Media Screen Unit



Standard cabinet 500w x 700h x 500d

### Order Code

AVR5 - M1X1

AVR5 Standard rack mount depth 442mm AVR7 Extended rack mount depth 642mm AVR9 Oval style cabinet (dims as standard)

Mast assembly inc single screen mount



AVRT5 Standard rack mount depth 442mm AVRT7 Extended rack mount depth 642mm

Mast assembly inc twin screen mount

\* Special Non-standard Versions of these cabinets, screen mounts and accessories are also manufactured - Call us for details.



Twin 19" Rack

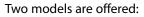
Cabinet & Screen Units

# **Universal Shelves**

Fit all cabinet versions and locate into rack mount slots. Useful above / below rack mounted equipment or in any way required.

Order Code	
VR500	Shelf – 430mm(d)
VR700	Shelf – 630mm(d)





Shown left, a rigid and stable platform supporting a fixed angle screen mount.

Shown right, a trolley with a variable angled mount that can be powered through 90 degrees from horizontal to vertical, stopping anywhere in between. Both are designed specifically for touch screen use and screens up to 70inch.

Typicall

6-70

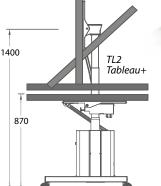


Heiaht to centre of screen 1000mm



Mast incorporates two compartments, both 344(w) x 95(d) - 1 x 280(h) & 1 x 398 (h), to house small PCs or other electronics together with cabling. Base unit has resilient non marking feet and clearance for cables routed beneath.

Order Code TL1-PZXU for screens 33" - 70" State screen make & model when ordering



Cabinet incorporates one lockable compartment 500(w) x 200(d) x 200(h) to house small PCs or other electronics. Connector panel is positioned at the rear for plug & play. Braked wheels are standard.

Order Code **TL2** for screens 46" - 70" State screen make & model when ordering

info@unicol.de

www.unicol.de

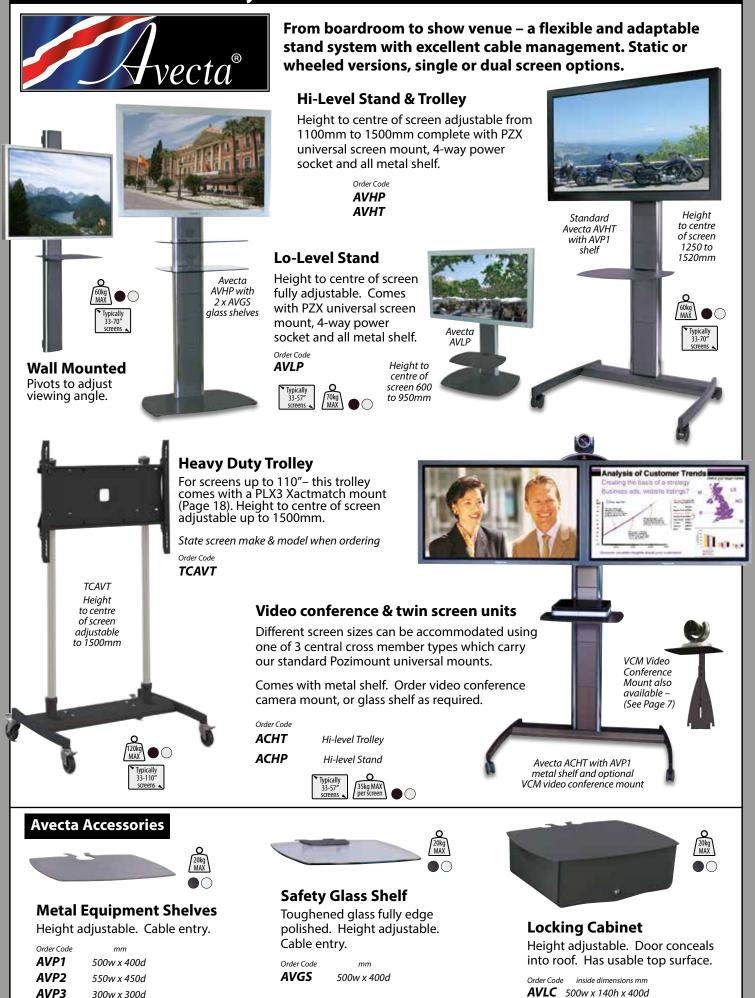
13

Smooth

Powered

Operation

# **Avecta Stands & Trolleys**



14

www.unicol.de

+49(0)9131 9405 800

# **Popular & Specialist Stands**





# Parabella

# The inspirational stand unit for exhibitions & conferences.

- \* Curved slim design
- ★ For screens 40 70inch
- **\*** Neat cable management
- ★ 1.8m viewing height
- \* Large base available

Order Code

**PA2** Stand inc mount



# Parabella Accessories

# Large Base

For screens up to 80" Order Code тm PARAB2 size 1210w x 700d (Use PLW3 or PZX9 (P18/19) & 300 x 300 Converter)

Order Code тm C1523030 300 x 300 Converter



# **Glass Shelf**



Toughened glass fully edge polished. Order Code mm **PARAGS2** size 500w x 400d



TVT1

Typically 15-40"



# **Tevella TV Stand**

- \* Cables routed through base & column
- **\*** Bolt down version also available
- \* Stand height to centre of screen 100cm
- \* Trolley height to centre of screen 140cm

### Order Code

- TVV1 Upright - 15-32" screens
- TVL1 Lectern Version 15-32" screens
- TVT1 Trolley Version 15-40" screens

### Order Code



LBP/1000/EPS Bolt Down Version 15-40" screens



info@unicol.de

# Axia Titan Large Format Stands & Trolleys









35kg MAX per screen

16



Shown on plinth base supporting 4 x 55" screens



Designed for large format or multi-screen applications, these trolleys incorporate heavier mast sections and increased base footprint to accommodate large screen sizes and heavier loads. Axia Titan trolleys come in 3 versions:

# \* Fixed Height

\* Manual Easy Lift

# \* PowaLift with Remote

Safety Note: Safety must always be the first priority when handling large / heavy screens, which should be installed by qualified personnel using appropriate lifting equipment. Manoeuvre and position trolleys only on flat and even surfaces.

# Manual Easy Lift

Smooth 'ratchet action' for easy lifting. Practical, reliable and immune from show venue power outages!



Manual Easy Lift Trolley For Screens up to 98"

Order Code **AXW20** 1.5m to 2.5m centre of screen

# PowaLift Electronic

# Axia Titan PowaLift Versions. – Smooth powered vertical travel for screens up to 110"

These trolleys incorporate a powerful linear drive system within the heavy duty mast. Supplied with hand held remote and manual switch option as standard.

**AXL15T2J** for screens up to 110"







# Fixed Height

# For Screens up to 110"

Order Code **AX15T2J** 1.5m to centre of screen **AX20T2J** 2m to centre of screen

# For multiple 2 x 2 (4) Screens Up to 55" & 35kg max per screen

Order Code **AXM20T31** 2m to centre of screen

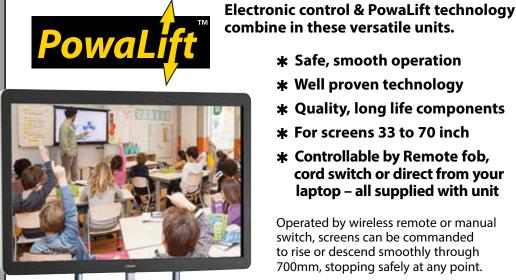
State make & model of screen



+49(0)9131 9405 800

Order Code

# **Motorised Stands & Trolleys**





AVMT31

**Trolley Version** Order Code AVMT31 33" to 70" State make & model of screen

There is a range of PC housings to fit these units - Call for details

Order Code

AVML2

\* Safe, smooth operation \* Well proven technology

\* For screens 33 to 70 inch Controllable by Remote fob, cord switch or direct from your laptop – all supplied with unit

\* Quality, long life components

Operated by wireless remote or manual switch, screens can be commanded to rise or descend smoothly through 700mm, stopping safely at any point. These units serve many requirements, particularly in the field of education,

enabling young children or wheel chair

users to interact with touch screens. 'Touch of a button' height control also makes it easy to move from one location

Screen mount, hand held remote with manual switch and 4-way power socket

> Laptop Arm fully extends & articulátes

Laptop platform

to another through doorways.

supplied as standard.

# Table Stands for screens 40 – 70 inches

Rear of

unit shown with

4-way power socket, antenna, power-in, USB

& cord switch socket

A wide range for home cinema or corporate use.



Standard PFT1 stand with universal mount



Our table stands are available in two versions: Screens from 40 to 57 inch fit neatly on our standard PFT1 stand which has a universal mount to cover most VESA sizes.

Screens up to 70 inch are covered by our dedicated model range designed and manufactured for each make & model listed.

All versions have resilient non marking feet.

### Order Code

PFT1 Universal 40" to 57"

PFL3 Dedicated 58" to 70"

State screen make & model when ordering Illustration shows 70 inch screen version

www.unicol.de



from our dedicated model range



# Floor to Wall Version

Using the same proven mast technology as our trolley version these units allow fixed installation with the benefit of compactness and slim profile.



80kg MAX

17

71" to 98"

Please state make & model of screen

Typicall 33-98'

info@unicol.de

# **Dedicated Screen Mounts**



Xactmatch mounts take all the guesswork out of ordering and installing screen mounts whatever the make or model and whether stand, trolley, wall or ceiling fixed. Our range covers all popular makes of screens and are available in landscape or portrait versions.

# Approved mounts specifically designed for each make and model of screen listed

- \* Factory designed & tested for each screen model
- \* Cable entry & cooling vent positions allowed for
- \* Landscape and portrait versions for all models
- \* Correct screen fixings included



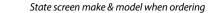
Slim line Flat Mounts (Landscape)


Order Code


- PLX1 Screens up to 70" landscape 80kg
- PLX3 Screens 71" to 110" landscape 150kg

# Slimline Flat Mounts (Portrait)

Order Code **PPX1** Screens up to 70" portrait - 80kg







# Tilting Mounts (Landscape) Order Code PLW1 Screens up to 70" - 80kg

 PLW1
 Screens up to 70" - 80kg

 PLW3
 Screens 71" to 110" - 150kg


# Tilting Mounts (Portrait)

 Order Code

 **PPW1** Screens up to 70" - 80kg

 **PPW3** Screens 71" to 90" - 150kg

State screen make & model when ordering



**Xactmatch Rota Mounts** 

Smoothly rotate screens from landscape to portrait and anywhere in between.

Rota Mount RTM1 is designed to fit most Unicol stand & trolley models or floor to ceiling systems and can also be direct wall fixed if required. In-built safety stops allow precise indexing to both landscape and portrait positions.

Use Rota Mount in conjunction with any of our range of Exactmatch slim line flat mounts, stating make & model of screen when ordering.



**RTM1** Screens up to 70" – Includes PLX mount



Safety Note: Ensure safe cable management when using Rota Mount units. Cables should be sheathed or otherwise protected and have sufficient freedom of movement.


Higher capacity Rota Mounts for screens up to 103" (see illustration) also available - Call us for details.





# **Universal Screen Mounts**

# **pozimount** Universal range of flat screen mounts



# Flat to Wall Version – 30" to 40"

Depth from wall 45mm

Order Code **PZX0** VESA 200 x 200 to 400 x 200 Overall width / height of mount - 465mm x 332mm

# Flat to Wall Version – 33" to 70"

Depth from wall 45mm Order Code PZX3 VESA 200 x 200 to 400 x 400 Overall width / height of mount - 540mm x 440mm

PZXU VESA 200 x 200 to 600 x 400 Overall width / height of mount - 666mm x 440mm

(For VESA 800 x 400 order PZX5) (Overall width / height of mount - **870**mm x **640**mm)

# Flat to Wall Version – 71" to 110" Depth from wall 50mm

Order Code PZX9 VESA 1000 x 600 Overall width / height of mount - 1070mm x 700mm

# Tilting Version – 30" to 40"

Depth from wall 55mm

Order Code **PZWO** VESA 200 x 200 to 400 x 200 Overall width / height of mount - 465mm x 332mm

# Tilting Version – 33" to 57"

Depth from wall 55mm

Order Code **PZW3** VESA 200 x 200 to 400 x 400 Overall width / height of mount - 540mm x 440mm

**PZWU** VESA 200 x 200 to 600 x 400 Overall width / height of mount - 666mm x 440mm

# Tilting Version – 58" to 70" Depth from wall 65mm

Order Code **PZW8** VESA 200 x200 to 600 x 400 Overall width / height of mount - 700mm x 536mm

info@unicol.de





60kg MAX

- **\*** Industry standard quality product
- \* Fully adjustable accommodates wide range of screen fixings including VESA
- **\*** Use direct fixed to wall, also fits all stands, wall arms or ceiling mounts in our range
- \* Universal screen fixing kit supplied
- **\*** Versions in landscape and portrait
- **\*** In built screen levelling
- **\*** Security options
- \* Flat to wall & tilt version available

# **MOUNT SELECTOR**

Choose the Pozimount most suited to the fixings (VESA sizes) used on your screen. Each mount is supplied with Universal fixing pack covering screw sizes M4, M5, M6 & M8.

# Pozimount – Portrait

For screens – typically from 40" to 70" VESA 400 x 400 to 400 x 600

# **Flat to Wall Version**

Order Code **PPZX2** depth from wall 45mm

Overall width / height of mount - 465mm x 700mm

(VESA 200 x 200 to 400 x 400 use PZX3)

Tilt Version (intended for column suspension mounting - add column adapter PS7, column & ceiling plate).

# **Stainless Steel Options**

We offer stainless Pozimounts to combat harsh environments when using waterproof / IP rated screens.

# Pozimount 400SS

Order Code SS PZX3

Pozimount 600SS Order Code SS PZXU

★ We also offer all stainless steel installation components when using these mounts for ceiling suspension - Call us for details









19





# **Universal Screen Mount – Trade Packs**



These 'package priced' kits offer ease and convenience for specifiers and installers, combining the necessary ceiling plate, column & Universal tilting mount for a typical installation.

Three column lengths are listed to suit different ceiling heights. Trade Packs consist of Ceiling plate, Column & Mount(s).



ypical 40-70

)(

A mostly dry day but with lots of cloud

your weather



### Single Screen Trade Packs for VESA 300 x 300 to 600 x 400

Order Code <b>KP110CB</b>	with <b>1m</b> suspension column	
KP120CB	with <b>2m</b> suspension column	
КР130СВ	with <b>3m</b> suspension column	
★ (please see note below)		


Bundled package in one box

Order Code

**KPBC** with **3** x 1m columns & 2 x couplers











# Back to Back Twin Screen Trade Packs for VESA 300 x 300 to 600 x 400

Order Code <b>KP110DB</b>	with <b>1m</b> suspension column		
KP120DB	with <b>2m</b> suspension column		
KP130DB	with <b>3m</b> suspension column		
★ (please see note below)			
Bundled package in one box			

Order Code **KPBD** with **3 x 1m** columns & 2 x couplers

# Wall Arm Trade Packs for VESA 200 x 200 to 600 x 400

Order Code	
KPWB	Direct coupled
KP105WB	with <b>50cm</b> suspension column
KP110WB	with <b>1m</b> suspension column

✤ (please see note below)

www.unicol.de



+49(0)9131 9405 800

★ Note: The above Trade Packs use PZW1 style mounts. Smaller PZW0 style mounts (P19) for VESA 200 x 200 to 400 x 400 are also available at same price – Call for details.

# **Slim Profile Mounts**

# **Versus Thin Mount Range**

As screens become thinner and lighter it is only natural to have a mounting system that shows off the virtues of Direct and Edge Lit LED technology.

This new range of screen mounts is available in wall, stand or ceiling versions, tilting & nontilting. The ceiling version is supplied with an adapter to fit a standard PS1. The trolley version fits directly to a standard PS2 twin column adapter.

The non-tilting version is only 26mm deep from back plate to rear of screen, (tilting 40mm) and fits most popular VESA fixing centres 200, 300, 400 & 600 x 400.



# **Ceiling Mount Version**

Order Code **VZWC1** 0 to 10 degrees tilt Add ceiling plate, column & PS2 as required

# Wall Mount Only

Order Code
VZWW1 0 to 10 degrees tilt

# **VS1000 Trolley Version**

Order Code **VZWV1** 0 to 10 degrees tilt



# Excalibur Ultra Slim Universal Wall Mounts

- \* Only 7.5 millimetres thin!
- ✤ For screens up to 57" (max 35Kg)

★ Fits all of the following VESA sizes: 200x200 / 300x300 / 400x400 / 600x400

Order Code **UTM** 

with 680mm wall plate with 500mm wall plate

(Caution: Do check that your screen has cabling connections which allow the use of a slim style wall mount and do not protrude excessively from the rear).

# **Small Screen Mount Range**



# **Slim-line Wall Mount**

for displays up to 21"
 Order Code
 LVC VESA up to 100 x 100

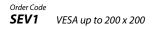


Lectern style screen mount

For use with touch screens or in show room displays. Tilt angle fully adjustable.

★ for displays up to 32"

★ VESA 75 x 75, 100 x 100, 200 x 200



Sister O

**Clip-On Slim-line Wall Mount** Easy to use, fits most screens and has concealed security screw.

for displays up to 32"
 VESA 75 x 75, 100 x 100, 200 x 100

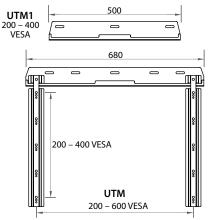
Order Code **SVC1** VESA up to 200 x 100 **SVC2** VESA only 200 x 200



# **Tilting Wall Mount**

★ for displays up to 32"
Order Code
STV1 VESA up to 200 x 200
SMV1V with Swivel & Tilt







# Swivel & Tilt Mount

for displays up to 21"
 VESA 75 x 75 and 100 x 100

Order Code LVA Tilt Only LVB Swivel & Tilt



**Suspension units with swivel & tilt** Use with any Unicol ceiling or wall suspension equipment.

Order CodeSCV1VESA up to 200 x 200DCV1Back to Back version

info@unicol.de

# **Installation Components**

has cable

entry



60kg MAX

0 120kg MAX

O 60kg MAX

120kg MAX

60kg MAX

22

# **Standard Ceiling Plate**

Use with any column length for suspension of projectors & single screens up to 57".

**Large Ceiling Plate** 

For long column or heavy

installations typically up

Order Code Plate holes mm

Useful in low headroom

situations. Allows direct

Order Code Plate holes mm

120 x 120

240 x 240

**Gantry Ceiling Plate** 

CP3

CP4

CP5

connection of Unicol PSU projector mounts etc.

240 x 240

**Stub Column Ceiling Plate** 

CP2

to 70" or twin 57" screens.

Order Code Plate holes mm CP1 120 x 120



# has cable entry 45kg MAX

# **Anti-Vibration Ceiling Plate**

Internal damping system provides floating action to reduce vibration from above.

★ plate holes 120 x 185mm Order Code Plate holes mm CPAV1 120 x 185

# **Tube Clamp**

For suspending screens from lighting gantries, show stands or other structures. Screens up to 57".

Order Code TM05 for 50mm tubes

# **Truss Clamp**

For suspending screens and projectors from standard Truss.

- for truss 40 - 55mm dia

Order Code up to 57" screens CT1

# **Pipe Clamps**

Available in a wide range of sizes. Please state pipe diameter when ordering.

Typical mount for 75 - 300mm pipe shown.

Order Code TM530

# **Pillar Clamps**

We manufacture these clamps in a wide range of sizes for circular pillars. Order Code VCC1 Single Arm

VCC2 Double Arm

(Triple-arm versions available - Call for details)

Trim Disc Gives a neat finish where columns pass through suspended ceilings. Order Code

 $\bigcirc$ 

Blanking Disc Will blank any unwanted holes in ceiling tiles from 6mm to 60mm. Order Code TDB1

# Safety Locking Ring

Necessary at the lower end of any ceiling suspension installation using column mounted components, where safety 'through bolts' are absent.

Order Code LR





has

To enable columns with 'through bolt' holes to be joined together for vertical suspension. Coupler conceals neatly within column. Order Code

СС

Note: For ceiling suspension use only

<i>с.</i>		Chrome finish	Stainless Steel
Standard	mm	Order Code	Order Code
📊 Column	500	500	SS 500
sizes	1000	1000	SS 1000
	1500	1500	SS 1500
	2000	2000	SS 2000
	2500	2500	SS 2500
	3000	3000	SS 3000
	Safety	'through bolt' holes must b	e used for suspension applicatior



be used for suspension applications	
www.unicol.de	0

+49(0)9131 9405 800



has

cable

entry



# **Installation Components**



FP1 Has fixing holes through bushes FP8

# has cable entry

info@unicol.de

# **Twin Column Floor to Ceiling** Couplers

For mounting screens on two part columns.

Order Code PS6V1 VS Range - 33" to 70"

# Custom Made Accessories

PS6V1

We offer a service in making all kinds of special or non-standard accessories - Call us when planning your next installation.

# **Suspension Adapter**

We advise the use of Twin Column suspension for large / heavy back to back installations or screens which may be subject to stress or wind loads.

Order Code PS4 up to 70"



**PS12** Twin column - up to 70"

Twin Column Back-to-Back

Twin column mount adapter for Pozimount and Xactmatch mounts when used for ceiling suspension.

Twin column - 33" to 70" Back-to-Back version

Use in conjunction with Pozimount and

# Order Code PS3V1 PS8

Order Code



120kg MAX

has

cable

entrv

120kg MAX

has

Order Code	Span mm	
GC25	250	
GC35	350	
Wider span versions available.		



has cable

entrv

# **Twin Ceiling Plates**

For suspension of screens over 50" & floor to ceiling column installations using Floor Plates FP8 (see below). CP9 360° swivel version also listed.

Order Co	de Version	Plate holes mm
CP8	Standard	220 x 180
	Swivel	240 x 240

**Twin Column Adapters** 



PS12

PS4

# **Girder Clamps**

For girders 75 to 250mm & 350mm wide. Adjustable from level to extreme angles of tilt.

www.unicol.de

Floor to Ceiling Base Plates

In single or twin column versions.

bushes to give neat appearance.

Columns locate securely over

**FP1** Use with CP1 (see page 22) FP8 Use with CP8 (see above)


Order Code

# Wall Arms

# UNICOL PANARM

# **Range of Swivel Arms**

# All steel, lasting quality, user adjustable joint tensioning, full swivel & tilt plus screen levelling



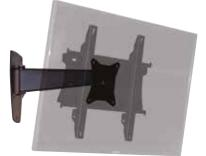
Compact Single & Dual Arms for screens up to 32inch

The extra versatility of our dual arm units provide increased viewing flexibility – good also in alcoves or corner situations. Unit Folds 7.7cm to wall and reaches 46cm fully extended. Mount plate fits all small screen VESA sizes, has tilt to 10 degrees plus screen levelling fine adjustment.

Order Code

**SRV** Single Arm – Fits VESA 75 x 75, 100 x 100, 200 x 100 **SSV** Dual Arm – Fits VESA 75 x 75, 100 x 100, 200 x 100

# These heavy duty (35Kg rated) swivel arms are fitted with our Pozimount universal screen mounts. Each arm version (single or dual) is listed with mounts suitable for either standard or small screen / portrait use.



EU Registered Design



EU Registered Design

# HD Single Arm for screens up to 57inch

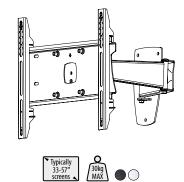
Arm fully extends to 43cm (11.5cm when folded flat) has full swivel & tilt plus screen levelling feature.

Order Code **PLS1X1** Fits VESA 200 x 200 to 600 x 400 (With Pozimount PZX1 for most standard applications)

**PLS1X3** Fits VESA 200 x 200 to 400 x 400 (With Pozimount PZX3 for small (32") screens or portrait mounting)

(For full Pozimount details see page 17)

# Image: state state



# HD Dual Arm for screens up to 57inch

Offers enhanced degree of adjustment for more extreme viewing angles – Arm fully extends to 73cm (15.5cm when folded flat) has full swivel & tilt plus screen levelling feature.

Order Code **PLA1X1** Fits VESA 200 x 200 to 600 x 400 (With Pozimount PZX1 for most standard applications)

**PLA1X3** Fits VESA 200 x 200 to 400 x 400 (With Pozimount PZX3 for small (32") screens or portrait mounting)

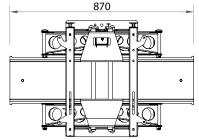
(For full Pozimount details see page 17)



# HD "Parallel Action" Dual Arm for screens up to 110inch

Robust construction for screens up to 130kg. Able to swivel left or right as well as track in and out in a parallel manner where its use in alcoves (but not exclusively) works particularly well.

Unit fully extends to 535mm. 126mm when closed. Comes complete with fine adjustment features for accurate screen positioning and has a cord release latch for locking when closed. Adjustable stops are included on the screen arms to prevent screens being pushed in at the sides – particularly useful when using touch screens.





+49(0)9131 9405 800

Order Code **PLA4** 

www.unicol.de

Fits VESA 400 x 400 - 900 x 600
 (Comes with fully adjustable arms)

Please provide us with the make and model of your screen.

24

# **Wall Arms**

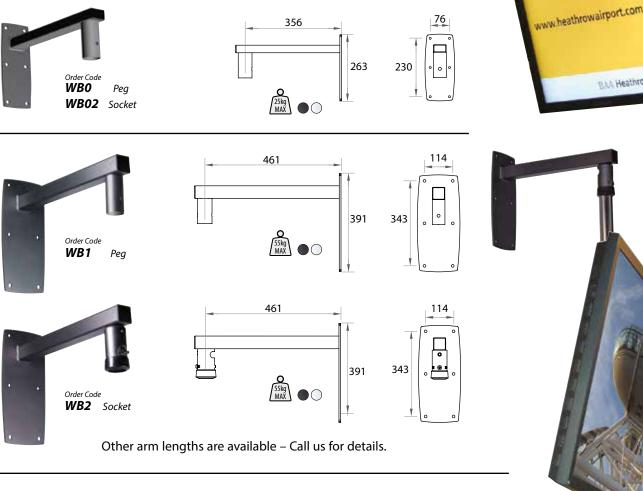
# UNICOL Wall Arm System

# Wall suspension for screens, projectors, Guardboxes etc.

These standard wall arm units are designed for use with any of our screen or projector mounts, Guardboxes etc.

We manufacture two versions; WB1 allows direct connection of mount (using PS1 suspension adapter) and WB2 as a suspension column version. Wall arms can be fitted with any Unicol screen or projector mount listed in this catalogue.

See pages 18 & 19 for screen mounts and page 23 for PS1 adapter.

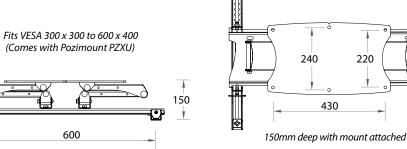


# HD "Parallel Action" Dual Arm for screens up to 70inch

Order Code PLA2XU

Robust construction for screens up to 60kg. Able to swivel left or right as well as track in and out in a parallel manner where its use in alcoves (but not exclusively) works particularly well.

Unit fully extends to 520mm. 150mm when closed. Adjustable tilt built in.



Typically 33-70"



info@unicol.de

www.unicol.de

щ

220

400

BAA Heathrow



# **Outdoor Housings for up to 80" screens**



# The UNICOL Difference

Why our outdoor housings look so good and work so well is because each and every one is tailor made to perfectly fit the screen specified. Our dedicated software and manufacturing capabilities enable us to do this and offer a prompt & reliable delivery, – usually within 7 to 10 days.

- a perfect result in rapid time!

Unicol pioneered the development of outdoor housings and has unrivalled experience in this specialised field. Our well proven range of housings go from small screen monitors used in harsh environments right up to the latest 80inch large format screens.

All are constructed in 1050 grade aluminium and utilise high quality temperature control components within. Screen viewing panels in impact resistant polycarbonate are incorporated as standard, toughened or laminated glass is also available as an option.



# Your Choice of Square or Round Corner Housings

Order Code	
ODH0	Square Corners – 30" to 32"
ODH1	Square Corners – 33" to 57"
ODH2	Square Corners – 58" to 70"
ODH3	Square Corners – 80″
	Sauare Corners – 86″ Stretched

Anti-reflective screen optional



www.unicol.de

Order Code ODRO	Round Corners – 30″ to 32″
ODR1	Round Corners – 33" to 57"
ODR2	Round Corners – 58" to 70"
ODR3	Round Corners – 80″

Anti-reflective screen optional

+49(0)91319405800

Slimline screens have enabled us to manufacture these housings in our new slimline style. These will always be supplied where the screen depth allows. – Please call us for confirmation if needed.



# **ODH's for Special Applications**

Unicol has been entrusted with many Outdoor Housing projects for special applications.

Shown here are ODH's manufactured for the LG 86" Ultra Stretch signage displays. These were required to be suspended back to back and tilted for optimum viewing angle.


Our portfolio of ODH specials include housings for twin side by side screens, touch screens, housings for production line monitors and extra heavy duty versions for psychiatric hospital applications.

- Call us for technical advice on any special project needs



# For the Technical: housings all feature the following:

- \* Tailor made for perfect screen fit every time
- \* Wide range available 32" to 86" screens
- \* IP53 rated with vandal resistant screen
- \* Corrosion free for long life in all weathers
- \* Light weight aluminium construction
- \* Wall, ceiling or back-to-back mountable
- \* Thermostatic internal Heating & cooling
- \* User replaceable cartridge air filtration



# <text>

# VLED – The UNICOL patented universal LED mounting system

# Unicol VLED 'Tile' Videowall Static Version

With 'tile module' LED displays offering the ability to configure seamless displays in previously unattainable scale - typically 8m x 3m or larger and in any desired format i.e. normal screen, stretched landscape or extended portrait, the need for a safe and well engineered support structure has become all the more essential.

Unicol has been at the forefront of developing support systems for indoor 'tile module' LED displays, resulting in the patented LED structure system described here. This safe, precision made and adaptable structure can be configured either for free-standing, floor to wall or ceiling suspension.

# Unicol VLED 'Tile' Videowall Roller Trak Version

Enables 'once configured' (cabled & connected) videowall systems to be rolled tight to a wall to preserve valuable retail floor space. Also used where videowalls are installed within shop window displays and periodic front access is required.

The Roller Trak version enables the whole videowall to be rolled smoothly back and forth on precision bearings. Removable track sections are supplied for use during installation and these clip in place to extend the tracks for the necessary extra movement in either direction.

# Free-Standing Structure System

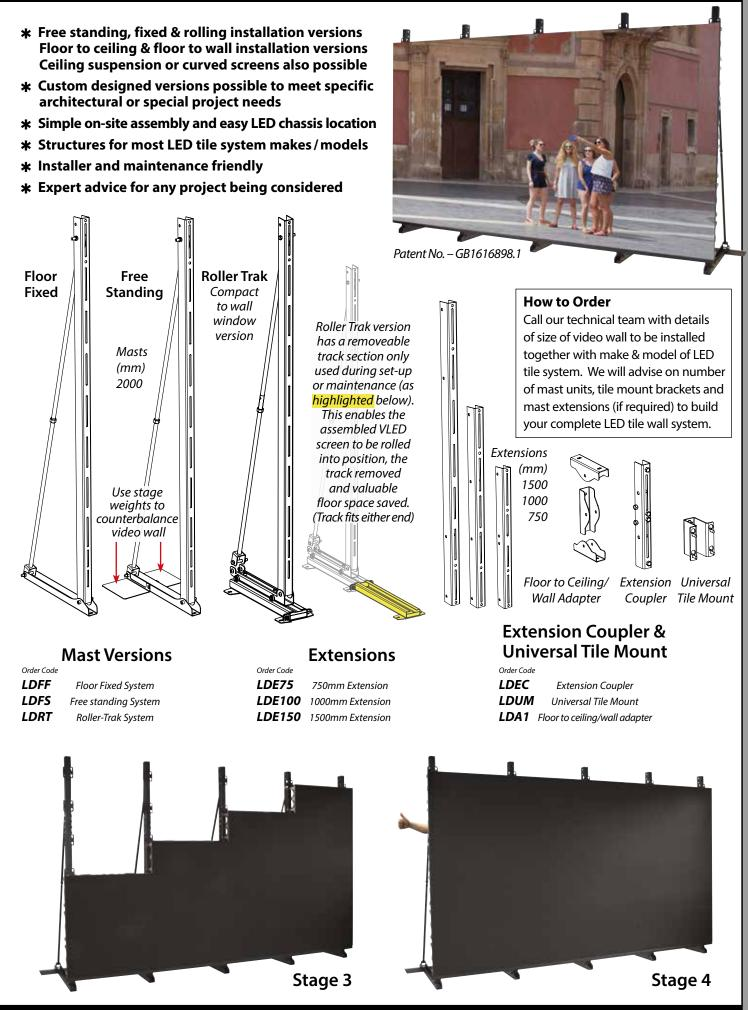
Shown below in its build up stages. The basic mast units offer sure and precise location of the LED chassis and carry dedicated brackets designed to suit all popular makes of LED tile systems. These key features make the LED tile system universal and uniquely easy to use.





www.unicol.de

+49(0)9131 9405 800



info@unicol.de

www.unicol.de

29

# **Pop Out Video Wall Mounts**

# ADAPTA-WAL

Patent Pendina Reaistered Desiar

- \* With standard 'Push to close Push to open' action. Also available with remote latching system where closure with absolutely no screen contact in the case of ultra thin or delicate displays is required.
- **\*** For widest range of screen fixings; VESA 200 x 200 to 800 x 400mm.
- **\*** Full screen adjustment in all planes.
- **\*** For screens up to 45Kg.

# The installer friendly Pop Out mount loaded with innovative features.

- \* Accurate horizontal / vertical centre line marks on all back plates for easy set up. (Set up templates also available).
- \* For direct wall fixing or use with our video wall structure components for ceiling, floor to ceiling or floor to wall applications.
- **\*** Optional 'pull cord' security feature prevents unauthorised 'Pop out' operation in public areas or any situation required.

500

200



### 350mm

# **Compact Version** Order Code

# **VWP0**

The compact size of this version is for screens up to 40" & covers VESA sizes 200 to 300mm Comes complete with fine adjustment features for accurate screen positioning.

> Fits VESA 200 x 200mm 300 x 300mm

(and anv screen fixinas in between)

# Standard Version



350mm



Order Code VWP1

Ideal for most video wall applications and covering a wide range of VESA sizes. As with all Adapta-Wall mounts comes complete with fine adjustment features for accurate screen positioning.

> Fits VESA 300 x 300mm screen fixings 400 x 400mm in between) 600 x 400mm

For screens with VESA 800 x 400mm fixing points a stretched version, VWP3 is available

(and anv

# **Portrait Version**

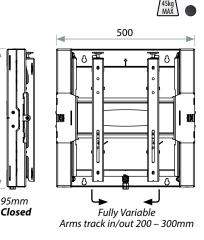
### Order Code VWP2

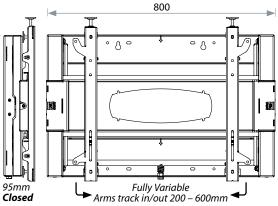
The compact (500mm) width of this version allows use of screens in portrait mode whilst accommodating a wide range of VESA sizes.

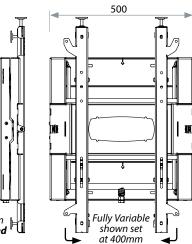
> Fits VESA 300 x 300mm 400 x 400mm 400 x 600mm

(and any screen fixings in between)

500 T 95mm Closed







\* All versions can be direct wall fixed or used in conjunction with our Adapta-Wall structure system fittings

www.unicol.de

+49(0)91319405800

# **Pop Out Mount Video Wall Structures**

Adapta-Wall structure system is designed for use with our Pop Out mounts where direct wall fixing is not appropriate. Ceiling / floor to ceiling / floor to wall structures can be constructed easily, using multiples of the parts listed below together with standard Unicol columns.

We offer a rapid free design service (with full drawings & technical information supplied). Call us for any installation being considered.

# **Ceiling Suspended**

Uses four column parts to provide a rigid suspended structure and increased spread for ceiling fixings. Structures consist of;

Quad Ceiling Plates VWPA10 Tie Braces VWPA1 Safety Locking Rings LR Columns (see Page 20) Adapta-wall Pop Out mounts Mount U-Clamps VWPA5

# Floor to Ceiling

Uses twin column parts to provide anchorage at floor and ceiling levels. Structures consist of;

Floor Plates VWPA4 Twin Ceiling Plates VWPA2 Columns (see Page 20) Adapta-wall Pop Out mounts Mount U-Clamps VWPA5

# Floor to Wall

Uses twin column parts to provide anchorage at floor and wall positions. Structures consist of;

Floor Plates VWPA4 Wall Plates VWPA9 Columns (see Page 20) Adapta-wall Pop Out mounts Mount U-Clamps VWPA5

# Four Column Structure Parts



VWPA1

I R

# **Ceiling Plate**

Order Code VWPA10 Quad Ceiling Plate

# Tie Brace Units (pair)

Use with 4 column structures. These neat units connect vertical and horizontal columns to form a rigid structure. Order Code

VWPA1 Tie brace units (pair)

# **Locking Rings**

Column safety end stops, -necessary for all ceiling suspension installations. Order Code


















3x3x46" Ceiling Suspended video wall, Cheshire University



8x3x55" Curved video wall for Emirates Airline, Thames cable car, London

# Twin Column Structure Parts









**Ceiling Plate** Order Code VWPA2 Twin Ceiling Plate

Wall Plate Order Code VWPA9 Wall Plate

**Floor Plate** Order Code VWPA4 Twin Floor Plate

# Mount U-Clamps (set of four)

To fit Adapta-wall mounts to columns. (Universal for all Adapta-wall structures).

Order Code VWPA5 U-Clamps

info@unicol.de

# **ScreenRail Universal Mounts**



# ScreenRail Universal Multi-Display System

A highly adaptable rail system for mounting flat screens in-line, in any number. –Ideal for Digital Menus, Telepresence, basic Video walls etc.

ScreenRail system comprises a choice of 3 standard rail modules and a range of screen arms to cover all applications. The screen arms are listed in standard non-tilting & tilting versions & for displays in portrait or landscape. Other options include micro adjustable arms for precision alignment of screen faces.



### How to order

Select any combination of rail modules and screen arms for your installation. (Total rail length should be just shorter than the total length of the display to allow the screen arms ample latitude when fitted to the VESA locations).

# **Rail Modules**

MD2U35

MD2U70

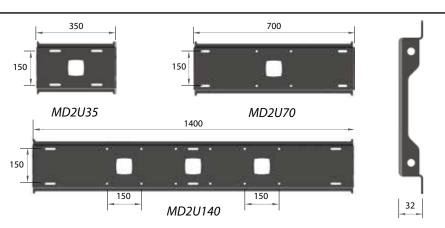
MD2U140

In 3 standard lengths, all with identical section profile for full interchangeability. Provision for bolting together as required. May be direct wall fixed, with or without tilt extension brackets (SR10 / SR20) or ceiling suspended.


350(w) x 45(d)

700(w) x 45(d)

1400(w) x 45(d)

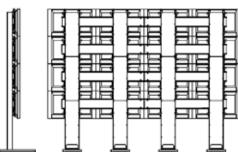


Other lengths available to order: 450(w), 800(w), 1200(w), 1700(w), 1800(w), 2100(w) - Call for details



# **Free Standing Video Walls & Roller Trak**





# **Retail Window Solutions**

4 x 4 Video wall illustrated uses

46inch displays

# Free-standing video wall system

Ideal for situations when guick, easy and accurate assembly is required such as hire and retail, where regular change is inevitable.

This robust modular structure is made of individual mast units that are joined with cross members enabling a 4-high display unit to have infinite width, (3-high display units are also available). Cable management runs are catered for and there is adequate space for players or PCs.

Each display fixes to the VWP1 standard 'Push to close - Push to open' video wall mount capable of VESA 200 x 200 to 800 x 400, for displays up to 45kg. (See Page 30) The mount allows for tool-less adjustment in all planes by means of knurled wheels for in-out and updown movement. Lateral action is achieved by sliding the display smoothly on wheels located in the mount arms.

- **\*** Robust modular construction
- \* Easy to assemble and install
- ★ Wide choice of screen options
- \* Space for players and PCs
- **\*** Discreet cable management
- \* 'Push to open' 'Push to close' mounts
- \* Tool-less screen adjustment

AV Roller Trak

The roller track system

with a myriad of uses!

out

Multi

screen

- Call us for details

<sup>any length –</sup> smooth rolling action

Ideal for retail and other applications to enable screens to be tracked in / out or from side to side, thus opening exciting possibilities for window displays, dynamic presentations, servicing needs or just access for screen / store front cleaning.

AV Roller Trak system consists of track lengths of standardised design which carry smooth running ball bearing trolley units. Standard Unicol column lengths & screen mounts complete the installation.

- \* Smooth, easy operation
- \* Single or multiple screens
- **\*** Wide choice of track lengths
- \* Swivel or Rotamount options



- Call us for full system details and options.

Typical roller track window display.

Shop Window Display Single screen version shows roller track used to move screens along the length of a window as part of a changing window display.

screen version

Multi-screen version used to track screens in and out for cleaning or servicing when installed close to a window.

info@unicol.de



# Floor to Wall / Ceiling Systems



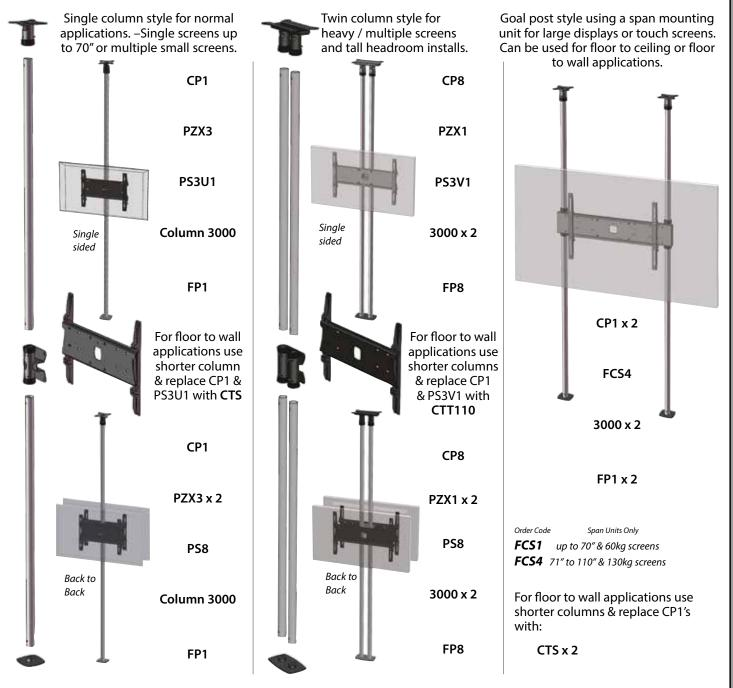
# Floor to Ceiling and Floor to Wall Systems

These are available in standard (single column) and heavy duty (twin close column & 'goal post') versions, giving the option of single sided, back to back or multiple screen presentation. Floor to wall options are built up in the same way from the standard installation accessories listed on Pages 22 & 23 of this catalogue to give an almost infinite range of options.

– Our technical support team are pleased to advise on the best choice for any installation project being considered.

+49(0)9131 9405 800

There are three standard methods of installing screens both floor to ceiling and floor to wall, typical components shown below:



(The range of installation components for columns, ceiling & floor plates is shown on Pages 22 & 23)

# **Multi-Screen Gantry Systems**

# **Spider Gantries**

These ceiling mounted units are available for a wide range of screen sizes incorporating our Pozimount universal tilting screen mounts. The spider style and single column gantry versions have swivel capability and all have cable entry ports for neat installation.

By their very nature all spider style and in-line gantries incorporate parts which are factory made to suit specific requirements but all versions are available on a short turn round basis.

Call our technical support team for advice on any project or installation being considered.



- **SG4** 4 screen spider gantry max weight per screen 50Kg
- **SG5** 5 screen spider gantry max weight per screen 40Kg
- **CP5** Large gantry ceiling mount for use with above (Page22)

In-line gantries require MSS1 sockets or MSP1 pegs (above), Single sided require PS1s, Back-to-Back PS5s (Page23). All require Screen Mounts (Pages 18/19).

Product codes & prices listed are intended as a guide as most gantry installations are 'project driven' with the make/model & number of screens as well as the location already chosen. Call our technical team who have wide experience in advising the necessary mount component 'package' to best meet the needs of your installation.

# info@unicol.de

www.unicol.de

DIG20

1500-2000

# **Protective Covers & PC Housings**



# Screen Protective Covers

5mm thick, clear, anti-shatter screen with a metal bezel provides a durable front cover for screens.

Two landscape versions are available, one that clips to the screen (square corners only), the other attaches to the wall (square & rounded corners available. For portrait versions use order code PCP instead of PCL below. Anti-reflective screens also available.

We can supply bespoke versions in branded colours including logos. - Call for details.

### Landscape clip-on (square corners)

Order Code	Square corners only	
PCL0	Clip-on - 15" to 32"	
PCL1	Clip-on - 33" to 57"	
PCL2	Clip-on - 58" to 70"	

### Landscape wall mounted (square or rounded corners)

Order Code PCL5 PCL7 PCL8	Square corners Wall mounted - 15" to 32" Wall mounted - 33" to 57" Wall mounted - 58" to 70"
Order Code	Rounded corners
PCL10	Wall mounted - 15" to 32"
PCL11	Wall mounted - 33" to 57"
PCL12	Wall mounted - 58" to 70"

Anti-reflective screen – additional price





Portrait wall mounted Cover PCP7 with standard square corners. (bespoke screen branding retained) -Heathrow Airport T5

Portrait wall mounted Cover PCP11 with rounded corners London City Airport





# **Rear Covers**

We design and manufacture custom made rear covers for a wide range of screen sizes. These enhance any installation and provide a neat appearance enabling cables & connections to be hidden when screens are installed in open areas.

Full screen versions or partial covers to enclose only the cables & connections are available.

Order Code BCW1 Full covers - screens 33" to 57" BCW2

Full covers - screens 58" to 70"

Call us for details quoting make & model of screens being installed



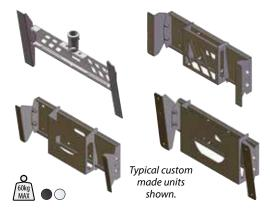


# Screen Mount / PC housing combinations

We manufacture screen mounts incorporating housings for small form factor PC's. These units greatly reduce installation time. Units are listed below incorporating our Pozimount universal mounts in tilting & non-tilting versions.

Custom made, security locking versions & power socket options also available.

Order Cod PCZW Universal PC Housing Tilting **PCZX** Universal PC Housing non-Tilting



State make & model of screen & PC to be housed

+49(0)9131 9405 800

# **Totems & Kiosk Style Enclosures**

# Kiosk style enclosures for large format screens in floor-fixed and free standing versions. Ideal for indoor digital signage applications.

Our Special Projects Design department has been engaged in the ongoing development of these units and can produce conceptual and production versions for many varied applications. Versions shown below include single column with domed base, wide column for large screens, complete kiosk for 75" display with plinth protection and freestanding twin column unit.



- \* Single or back-to-back displays
- \* Interactive touch foil option
- Internal air circulating fans \*
- Polycarbonate screen cover \*

– Call us for details

\* Laminated glass option

Typically 40-75"

60kg

 $\bullet \circ |$ 

\* Easy to assemble and install

- **\*** Bolt down or free-standing
- \* Branding options available
- \* Access panel for easy maintenance
- \* Sinterflex black and other finishes \* Fast order turnaround



# **K-Touch Kiosk**

Trolley or wall mounted for 40" to 75" screens in portrait or landscape. It has a touch foil on 6mm laminated glass with 2 point or 20 point touch options.

Call us for details stating make & model of screen

Screen		Standard Single Sided		Standard Back to Back	
-	Size	2 x Square Corners	2 x Rounded Corners	2 x Square Corners	2 x Rounded Corners
46″	Order Code	TOTEM461	TOTEM463	TOTEM462	TOTEM464
55″	Order Code	TOTEM551	TOTEM553	TOTEM552	TOTEM554
65″	Order Code	TOTEM651	TOTEM653	TOTEM652	TOTEM654
75″	Order Code	TOTEM751	TOTEM753	TOTEM752	TOTEM754



**\*** Wide choice of screen options

\* Square or rounded corners

\* Space for players and PCs

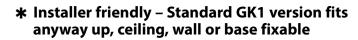
**\*** For single and twin column versions please call for details.

# info@unicol.de

# **Gyrolock Projector Mounts – Adapter Plate Range**

# **Gyrolock** ~ With Trilok<sup>®</sup> Docking System

The Trilok docking system uses a standardised 'bayonet style' fitting to carry projector mounting plates made specifically to fit each make & model of projector (a universal version also listed). The docking system allows easy projector set up, removal for routine maintenance and for future model change.



- Projector locks into Trilok<sup>®</sup> docking system, using either our dedicated Gyrolock Adapter Plates (GAP) or universal adapter (GAPU)
- \* Full tilt & turn adjustment for easy screen set up
- Telescopic for use through suspended ceilings or in any high, low or normal headroom situation

 Safety rated for projectors up to 20Kg ceiling mounted or 12Kg wall mounted (GK1 only)

> GK2 long

extension

version











Select any of these versions to suit your headroom needs.

Ceiling Plate fixing centres:

114 x 114 mm

Standard GK1 version

> 20kg MAX

Gyrolock Adapter Plate

All use the Trilok docking system and are supplied with either a dedicated projector mount (GAP) or optional universal adapter plate (GAPU).



### **Close Ceiling Version**

Order Code max weight **GKC-GAP** 20kg (Projector adapter plate version – state projector make & model).

Order Code max weight **GKC-GAPU** 12kg (Universal projector mount version)

38



# **Standard Version**

Order Code max weight **GK1-GAP** 20kg (Projector adapter plate version – state projector make & model).

Order Code max weight **GK1-GAPU** 12kg (Universal projector mount version)

# Long Extension Version

230 - 700 mm

Order Code max weight **GK2-GAP** 20kg (Projector adapter plate version – state projector make & model).

Order Code max weight **GK2-GAPU** 12kg (Universal projector mount version) GK4 column suspension version

### **Column Suspension Version**

Gyrolock 'head' complete with adapter plate (or universal mount). –Needs column and ceiling plate (see Page 20) to complete your installation.

Order Code max weight **GK4-GAP** 20kg (Projector adapter plate version – state projector make & model).

Order Code max weight **GK4-GAPU** 12kg (Universal projector mount version)

+49(0)9131 9405 800





# Gyrolock Projector Mounts – Universal Mount Range

# **Gyrolock** ~ With Universal Mounts

These universal mounts offer a wide range of adjustment not only to cover widely differing projector screw fixing centres but also allow clearance for contour variations often found in projector design. A universal screw pack to cover most projectors is included.



# **Gyrolock Parts & Accessories**



# **Adapter Plates**

Enables changeover whenever replacing projector. State make & model when ordering.

Order Code **GAP** 



EU Registered Design 00221072-0001

Plate

Designed to fit most projectors.





**Column Suspension Version** Universal mount for direct column connection. See Page 20 for columns & ceiling plates.

Order Code **GKU4** 



ese products are the subject f UK and USA design rights. Registered Design 3011575. UK Trade Mark 2244062. US Patent 10/049390.

# **Gyrolock Trim Disc**

Shaped to fit Gyrolock mast. Gives a neat finish to installations through suspended ceilings.

Order Code **GKTD** 

\* For standard column trim discs see page 18.

info@unicol.de



39

# **Projector Suspension Units**



Our PSU (Projector Suspension Unit) range covers all makes of projectors. Each mount is specifically designed for the individual projector models listed, supporting the projector either inverted or in a cradle according to manufacturer's recommendations.



The preferred method of projector mounting. All our PSU mounts are designed to align accurately with the projector mounting holes and take account of cooling or lamp access needs.

All PSU mounts are now available as micro adjustable versions having 2 axis, level & tilt. (See centre panel).

### Order Code

PSU	Standard direct fixing version
PSC	Cradle direct fixing version
VSU	Vertical down aspect version
PPSU	Portrait version
PSM	Micro-adjustable version

# **Trim Disc**

40

Gives a neat finish where columns pass through suspended ceilings.

Order Code **TD1** 



An alternative method of projector mounting, either to meet a projector's optical needs or to give protection to projectors when used in 'location to location' or hire circumstances.

# Micro Adjustment<sup>®</sup>

This 2 axis micro adjustment factory fitted option is available for most PSU units and provides a range of precision adjustment in level and tilt.



We have a wealth of expertise in the design and manufacture of all kinds of projector suspension units to meet client's special requirements. These include mounts for downward or upward projection, multi-projector units, 3D rigs and one-off projects.

 Call us when planning your next installation

# Our range now extends to over 600 PSU projector suspension units!

Reaistered Desian




60kg MAX

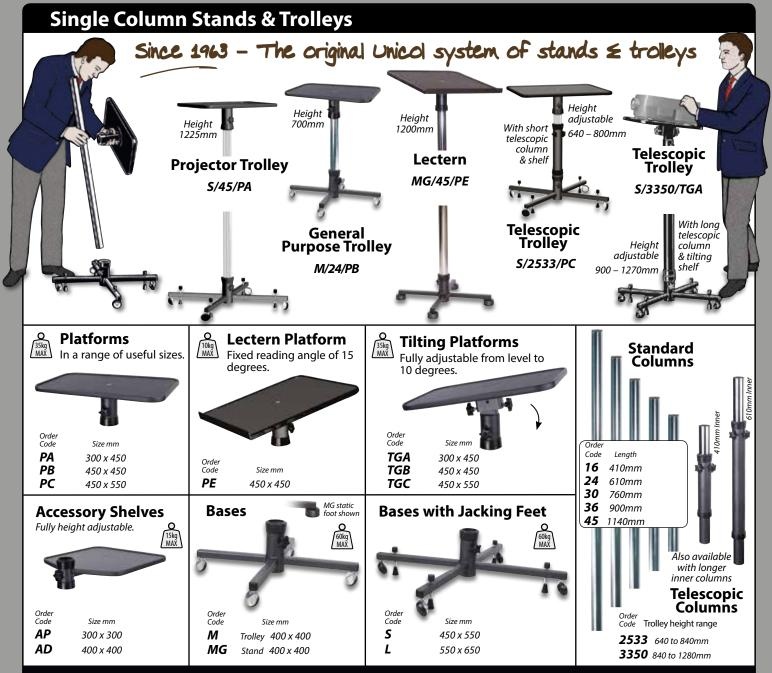
+49(0)9131 9405 800

# **GUARDBOX®Anti-theft Enclosures**

Constructed from heavy gauge steel and incorporating many innovative features. Five sizes are available covering a wide range of projectors. Each Guardbox incorporates our unique twin bar system, designed to fit into a number of slots for different projector lens positions. Each bar has another bar fitted inside making it virtually impossible to hacksaw through.



info@unicol.de



# **Other Trolleys**

# Equipment Trolley

Utility trolley with a great many uses to carry medical, laboratory or test equipment. Other platform sizes listed.



# **Original TC1000 Trolleys**

The standard trolley in service with many schools & colleges. Has universal screen mount & equipment shelf. Conversion kit also available for existing trolleys.



Camera Stands

Superior to tripods for a great

many applications. Solid base

with braked wheels gives

# Parts & Accessories



10cm Castors (Standard – set of 4) Order Code C104

7.5cm Castors

Order Code

Fits Grub Screws & Through Bolts

C074

Allen Key

Order Code

AK316

(2 plain / 2 braked - set of 4)

as well as rotation of the wheel, they are intentionally not interchangeable with our 10cm (C104) castors.

10cm Heavy Duty Castors (HD braked – set of 4) Order Code BC104

**5cm Castors** 

(Orbit set of 4)

Order Code

C054



Socket Cap Order Code SC

Hand Wheel

**Grub Screw** 

Order Code

HW38F

Order Code

GS38F




**Spray Paint** Touch in paint in Sinterflex Black / White or Diamond Silver – 400ml cans. Order Code SPB Black SPW White SPS Silver





**Drilling Jig** Installer's cutting and throbolt drilling jig for columns. Order Code CDJ1

# Security Devices, Video conference Shelves, Unicol Columns



# **Screen Security Kit**

Safety Through-bolt

Use this easily fitted Security Kit with any of our mounts.

The 2200mm tough steel cable system has special fittings which shield access to the screen fixing screws.

CPSC1

Order Code PSK

Order Code

**TB38F** 



# **TV Remote Wall Holders**

✤ Locks remote to wall \* Reflects beam to TV or projector



These clever devices reflect the remote control IR beam direct to projector or screen thus avoiding the need for hard wiring, locking the remote ready for use. Order Code

Ideal in any classroom or lecture theatre.

**RGHW** Standard for most remote Units **RGH1W** Custom unit for large remotes

# **TETHERLOC**<sup>®</sup> Gyrolock Anti-theft Kit

Tough steel cable system has special fittings which shield access to the projector fixing screws and link the mount and projector to protected ceiling fixing bolts.

Order Code	
GT40	for GK1 (40cm cables)
GT80	for GK2 (80cm cables)
GT130	for GK3 (130cm cables)

# Video Conference Camera Wall Shelves

Neat units in glass or metal for wall mounting.

Order Code	
WBVC	Metal - 350w x 250d
WBVG	Glass - size: 500 x 400
WBVG1	Glass - size: 780 x 390

Versions also available for specific video conference cameras and codecs - Call us for details.



# Locking Ceiling Plate

Fits standard CP1 ceiling plate shielding the fixings to deter unauthorised removal. Order Code

# **Unicol Columns**

In standard chrome finish and stainless steel. Also available in colour finishes to special order & unpainted.

In addition to the range of sizes listed we also supply non-standard lengths to special order - Call us for details.

Please note that Safety 'through-bolt' holes must be specified if used for suspension applications.

Standard Chrome Finish (Order Code suffix 'C' – for ceiling suspensio

Order Code

on only)	
h	Order Code
n	55410

Stainless Steel

410	410	SS410
500	500	SS500
610	610	SS610
760	760	SS760
900	900	SS900
1000	1000	SS1000
1140	1140	SS1140
1500	1500	SS1500
2000	2000	SS2000
3000	3000	SS3000

Lenat

List above indicates traditional imperial and metric lengths

info@unicol.de

# UNICOL<sup>®</sup> SPECIAL PROJECTS a small selection ....

